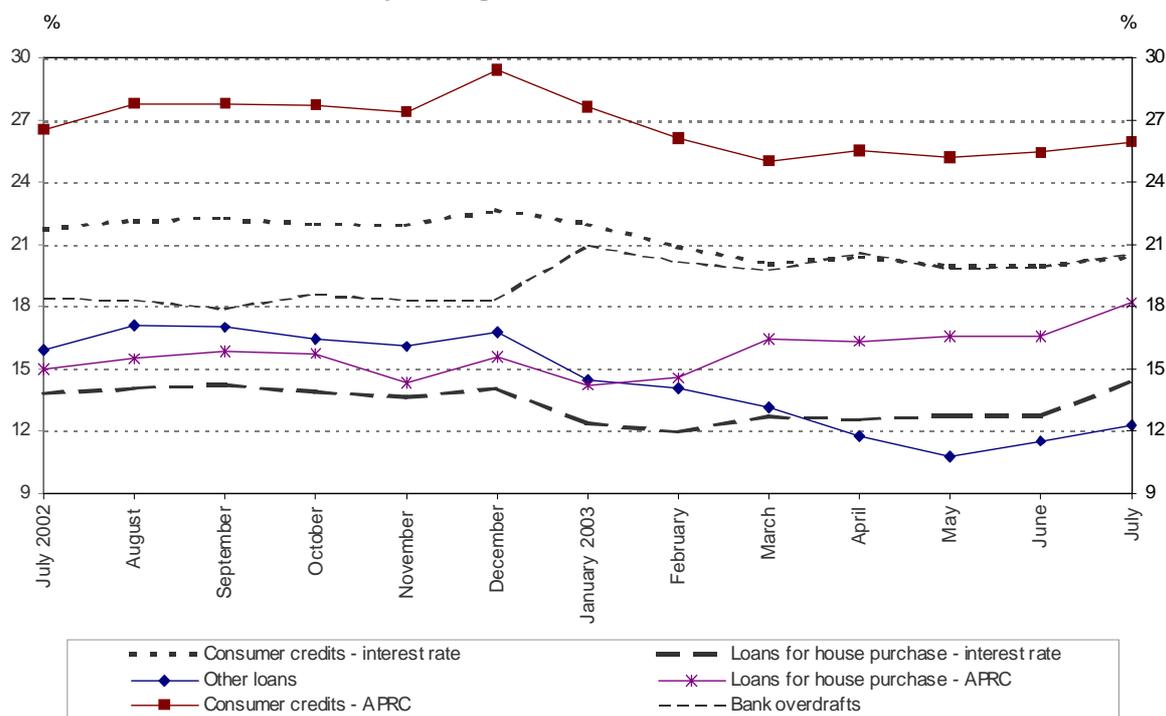


PRESS RELEASE

Household and non-financial corporate sector forint interest rates, interbank lending rates: July 2003

The base rate increases by the MNB in June¹ continued to be reflected in market interest rates in July 2003. Household sector interest rates rose, except overnight deposit rates. Interbank rates and non-financial corporations' forint interest rates continued to increase, except interest rates on loans granted to non-financial corporations with agreed maturity over one year.

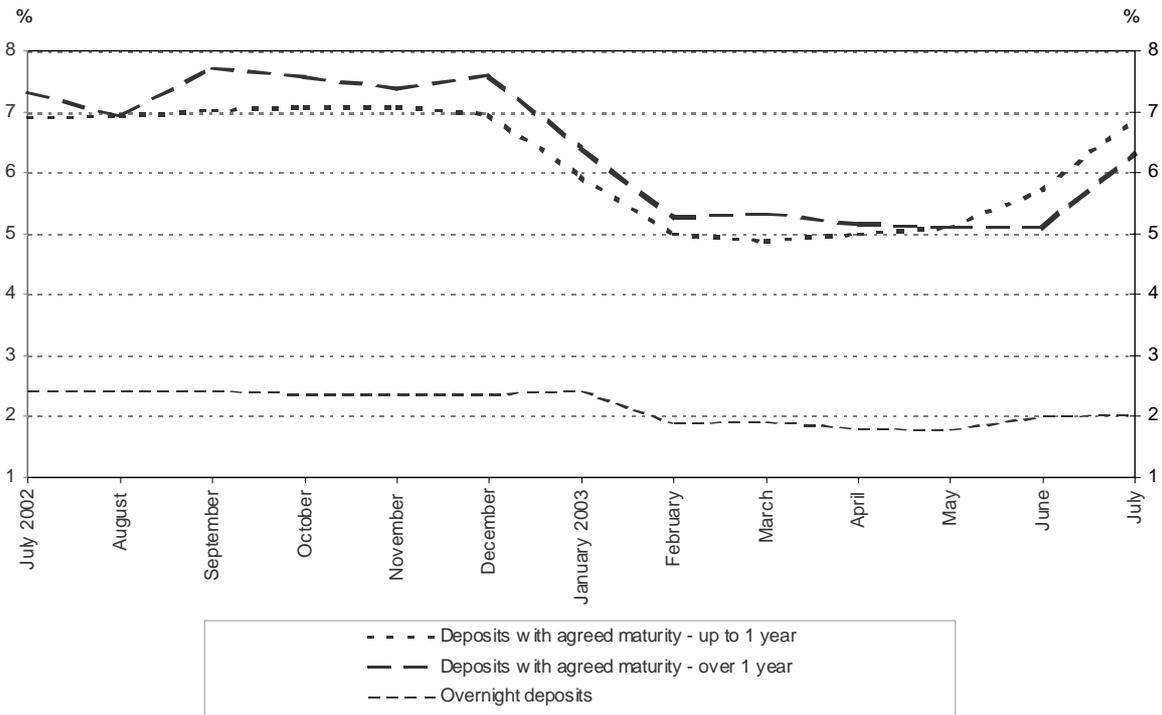
Chart 1 Monthly average interest rates on loans to households



In the household sector, the interest rate on overdrafts rose 60 basis points, from 19.97% in June to 20.57% in July. The average interest rate on housing loans rose 168 basis point, from 12.71% to 14.39%, the APRC increasing by 162 basis points, from 16.58% to 18.20%. The average interest rate on consumer credit was 37 basis points higher, up from 19.98% to 20.35%, with the APRC rising 58 basis points, from 25.41% to 25.99%. The interest rate on other loans was 75 basis points higher in July, rising from 11.53% to 12.28%.

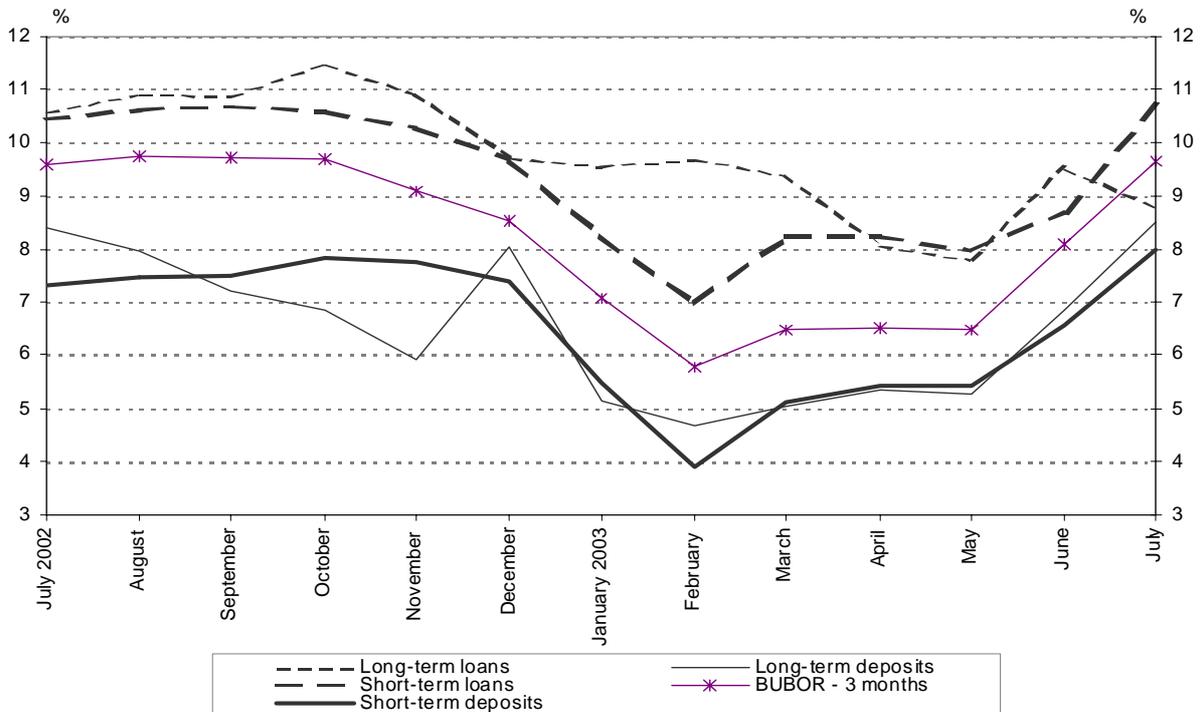
¹ On 11 and 19 June, the Bank raised the interest rate on the two-week deposit facility by 100 basis points and 200 basis points, from 6.50% to 7.50% and from 7.50% to 9.50% respectively.

Chart 2 Monthly average interest rates on household deposits



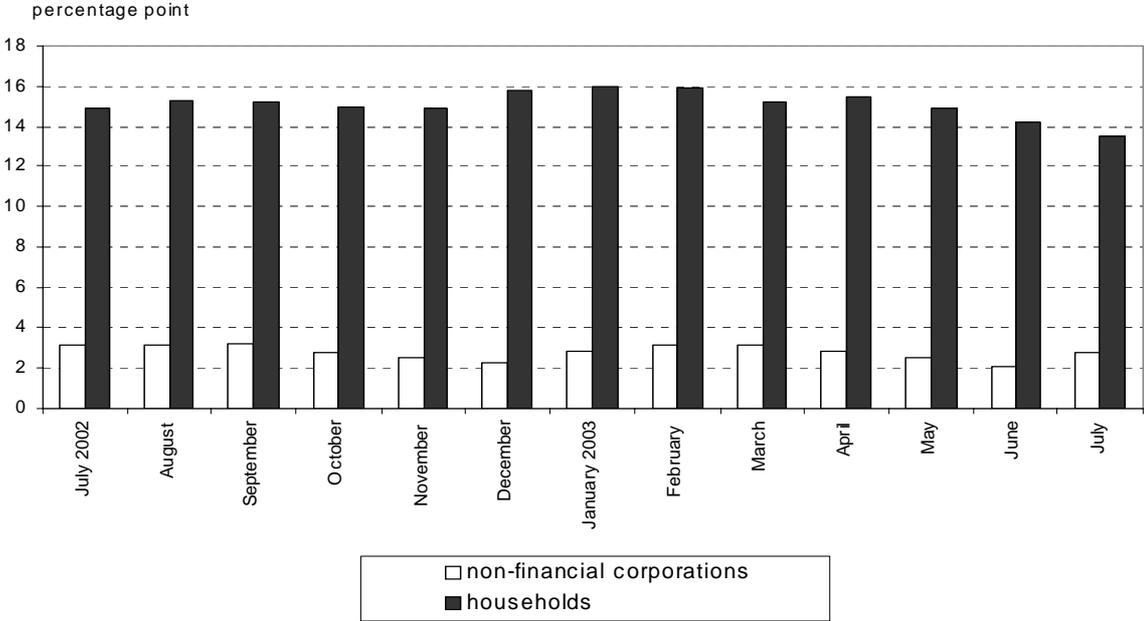
The average of interest rates on households' overnight deposits changed by 5 basis points, from 2.0% in June to 2.05% in July. The average interest rate on deposits with agreed maturity up to one year rose 117 basis points, from 5.74% to 6.91%, that of interest rates on deposits with agreed maturity over one year increasing by 124 basis points, from 5.09% to 6.33%.

Chart 3 Borrowing and deposit rates of non-financial corporations



The average interest rate on short-term loans provided to non-financial corporations increased by 201 basis points, from 8.68% to 10.69%, and that of interest rates on long-term loans fell 74 basis points, from 9.53% to 8.79%. The average of short-term deposit rates rose 141 basis points, from 6.57% to 7.98%, and that of long-term deposit rates was 164 basis points higher, up from 6.84% to 8.048%.

Chart 4 Differential between non-financial corporate and household sector borrowing and deposit rates



In the household sector, the differential between average interest rates on consumer credit and deposits with agreed maturity up to one year narrowed from 14.24 percentage points to 13.44 percentage points. In the case of short maturities, which account for a significant share of non-financial corporate sector loans and deposits, the differential between average interest rates widened from 2.11 percentage points to 2.71 percentage points.

Chart 5 Average official and forint interbank rates in July 2003

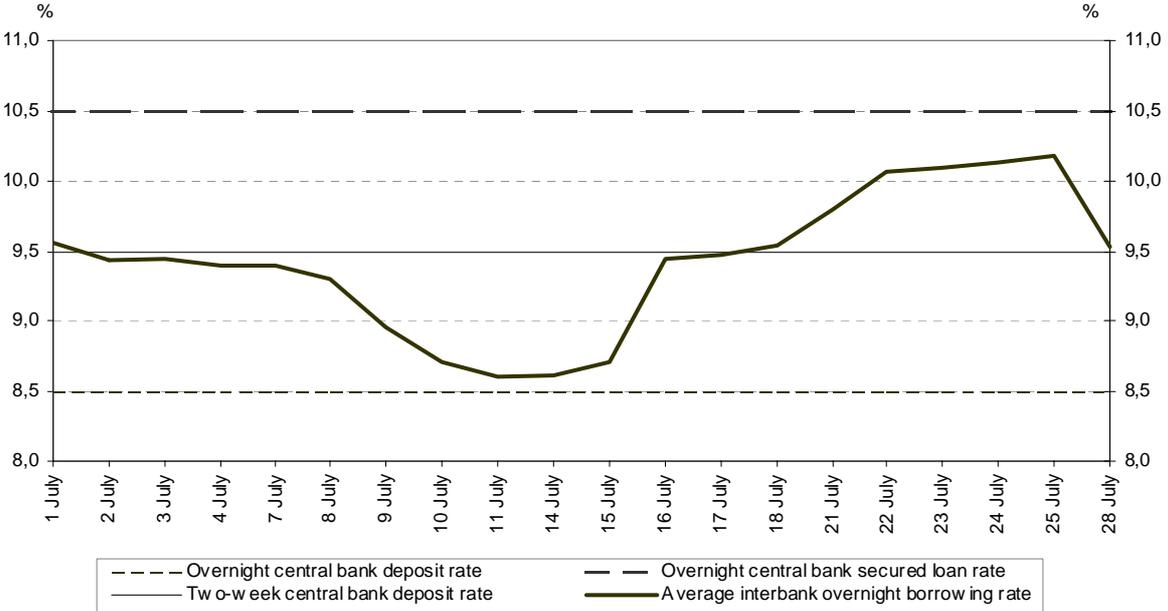
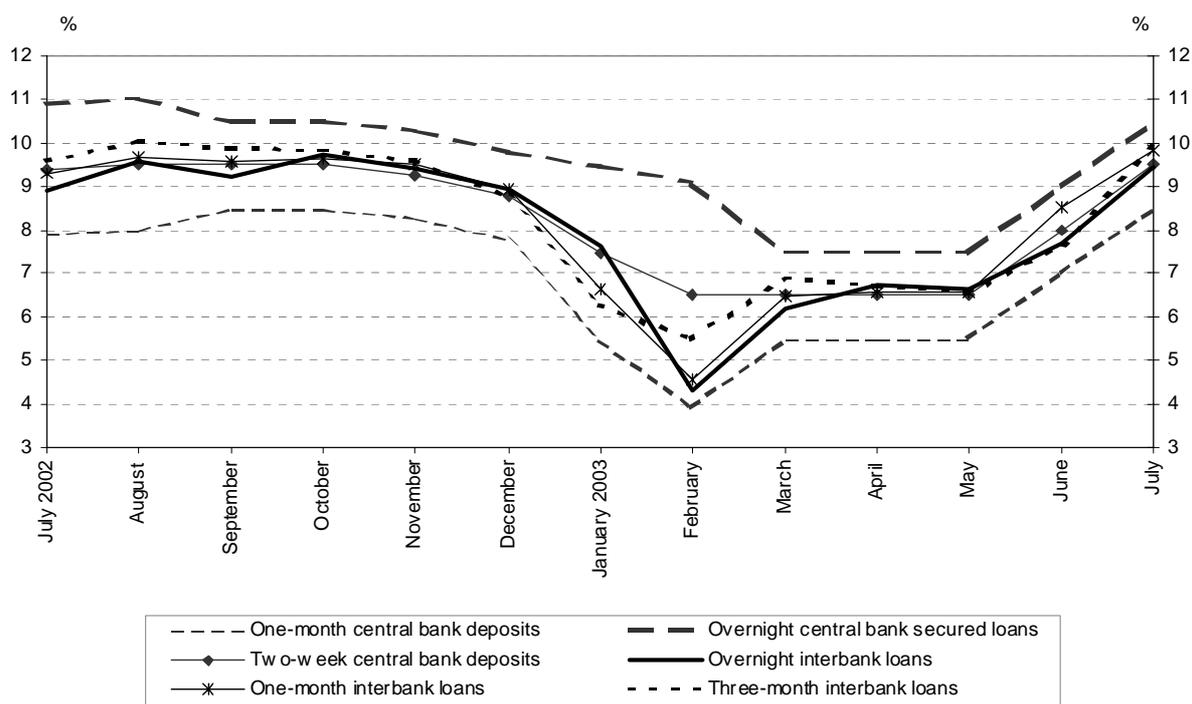


Chart 6 Average official and forint interbank rates



Turnover in the **forint interbank market** amounted to Ft 1,989.3 billion in July 2003. That was Ft 149.6 billion higher than in the preceding month. The daily average of interest rates on overnight loans fluctuated between the upper and lower boundaries of the interest rate corridor. The average overnight lending rate, weighted by turnover, increased by 176 basis points, from 7.69% to 9.45%, and the one-month average lending rate by 132 basis points, from 8.51% to 9.83%. At three months, the average interest rate was 224 basis points higher, after rising from 7.66% to 9.90%.

d d d

Daily interbank rates are available on request at the MNB's Communication Department. In addition, details of interest rates are available on the Bank's website at:

NFCs: http://www.english.mnb.hu/dokumentumok/en0901_vallalkozoi.xls

Households: http://www.english.mnb.hu/dokumentumok/en0902_lakossagi.xls

Interbank market: http://www.english.mnb.hu/dokumentumok/en0903_bankkozi.xls

Notes to the press release charts

Chart 1

- a) In the case of bank overdrafts, interest rates weighted by lending are published for 2002 and those weighted by end-of-month stocks for 2003.
- b) Consumer credit includes personal, hire purchase and car loans provided in 2002. For 2003, loans classified as consumer credit by data providers are published.
- c) Loans for house purchase include loans provided for housing purposes in 2003. The weighted average interest rate on loans for house purchase in 2003 include data on loans provided under market conditions and subsidised loans. By contrast, data for 2002 only include loans provided under market conditions. The interest rate on state-subsidised loans also includes the amount of state subsidy. Data providers adjust the averages of asset-side subsidised interest rates by adding to the interest rate charged to customers the amount of government subsidy. In the case of liabilities-side subsidised loans, they add to the interest rate charged to customers the difference between the reference yield on the government securities market and the interest rate on funds borrowed in the interbank market. Consequently, interest rates on house loans also depend on variations in money and capital market interest rates.
- d) Other loans include, among others, sole proprietors' entrepreneurial loans as well as non-consumer and non-housing loans. 2002 data on other loans include Lombard and non-housing mortgages as well as facilities published under other loans.
- e) In 2002, the Bank only published provision of consumer credit and loans for house purchase and, in the case of other loans, new lending. From January 2003, data on new contracts concluded in a given month are published.
- f) Data on other loans also include credit card facilities in 2002. From January 2003, credit card facilities have been reclassified into overdrafts, and data providers are only obliged to report average interest rates on the month-end stocks of outstanding overdrafts. In calculating the average interest rate, loan stocks within interest-free periods are indicated at 0% interest rates, while those maturing beyond interest-free periods are indicated at high penalty interest rates. Consequently, average interest rates are lower than penalty interest rates treated as contractual interest rates.
- g) In addition to annualised interest rates, the Bank also releases the APRC expressing total costs on consumer credit and house loans of the household sector. Applicable to all kinds of consumer credit and housing loans, irrespective of their respective maturity, the rules of calculating credit costs are identical to those of APRC.

Chart 2

- a) In the case of overnight deposits, data on interest rates weighted by lending are published for 2002. For 2003, data on interest rates weighted by end-of-month stocks are published. From January 2003, overnight deposits also include deposits fixed for one day.
- b) Deposits with an agreed maturity are those fixed for periods of more than one day. Average interest rates weighted by new deposits are published for 2002 and those weighted by the total amount of new deposit contracts for 2003.

Chart 3

- a) From January 2003, short and long-term interest rate fixings are used instead of a breakdown of borrowings into short and long-term loans.
- b) In 2002, the Bank published new lending and deposits. From January 2003, data on new contracts concluded with non-financial corporations are published.

Chart 4

- a) From 2003, data on variable rate loans or loans with interest rates fixed for maximum one year are available, rather than those on short-term loans, in the case of lending to non-financial corporations.